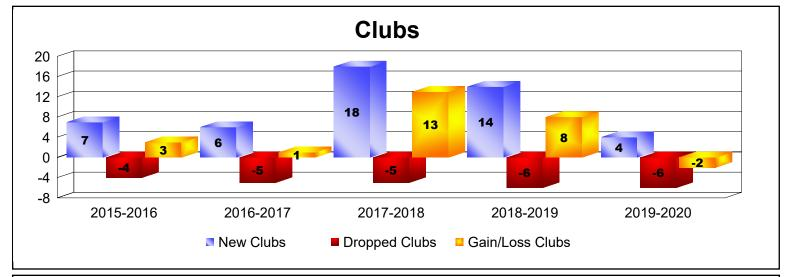
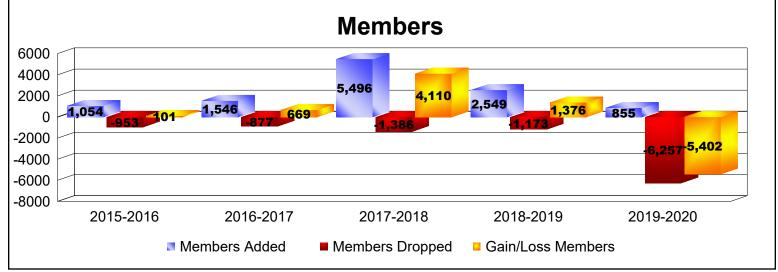
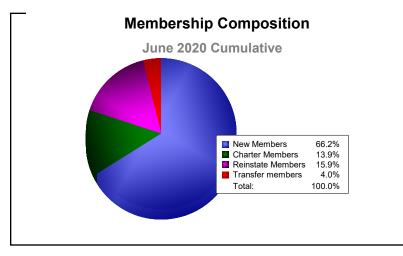
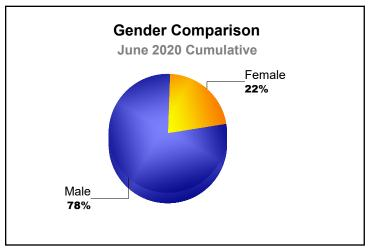
District 324B2 As of June 2020 Cumulative

Year	New Clubs	Dropped Clubs	Gain/ Loss Clubs	New Members	Charter Members	Reinstate Members	Transfer Members	Total Member Added	Total Members Dropped	Gain/ Loss Members
2015-2016	7	-4	3	821	197	27	9	1054	-953	101
2016-2017	6	-5	1	1296	212	31	7	1546	-877	669
2017-2018	18	-5	13	4947	429	113	7	5496	-1386	4110
2018-2019	14	-6	8	1912	391	240	6	2549	-1173	1376
2019-2020	4	-6	-2	566	119	136	34	855	-6257	-5402
Average	10	-5	5	1908	270	109	13	2300	-2129	171









MBR0065 Page 1 of 1 7/7/2020 3:43:57AM